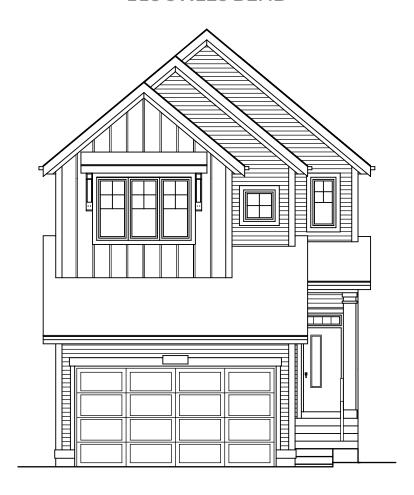


THE JEFFERSON

2,343 SQ FT | 3 BED | 2.5 BATH

113 STILES BEND

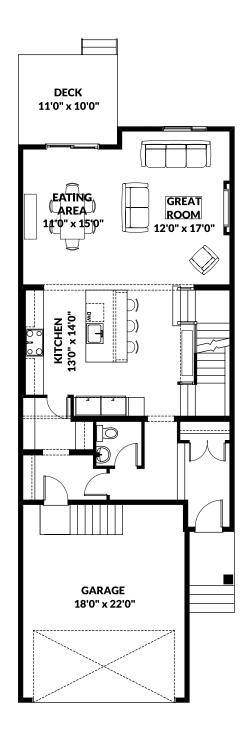


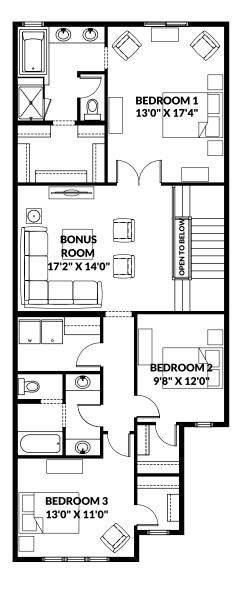
THIS FRONT DRIVE HOME FEATURES

- Large open concept main floor.
- Spacious second floor bedrooms with walk-in closets.
- Double vanity main bath.
- Second floor laundry.
- Bonus room.
- New farmhouse elevation.



FLOOR PLAN





MAIN 1,003 SQ FT

UPPER 1,340 SQ FT

For more information or to book an appointment please contact us at 587.525.5210